
Facebook Fan Page Profits



Contents

Getting Started	3
Fanpages	3
Creating Your First Fanpage	4
Directing Traffic to our Traffic Hub	18
Traffic Generation Techniques For Fanpages	20
Monetisation Techniques For Your Fanpage	34
Setting a Nice looking URL for your Fanpages	51
Update on my Fanpage	53
Grow your Fans further by Facebook PPC Ads!	54
Types Of Fanpages To Create And Types Of CPA/Clickbank Offers	60
CPA offers + Fanpages	68
Converting high involvement CPA offers	70
How To Squeeze Even More Money From Fanpages!	75
Flipping Fanpages for Profits	80

Getting Started

Now before anything else I am not going to bore you with a long winded introduction on Facebook and how it started. I am sure you will be familiar with Facebook and its owner Mark Zuckerberg (the former high school nerd) who is a billionaire, who created the site in 2004.

Now most people you know will be on Facebook. The amount of traffic and the level of publicity Facebook receives is astonishing. This is why there is a lot of money to be made from Facebook.

Fanpages

Since the introduction of Fanpages Facebook has changed the way we market our business online. Facebook Fanpages allow you to market to a certain audience, anywhere across the world.

In the first section of this guide I am going to focus on creating your first fanpage. Now to make it easier I am going to be focusing on one specific fanpage throughout this guide. I will make a Fanpage from scratch and show you exactly how I monetise it with CPA/Clickbank offers.

I will also show you how to make money by "renting out" Fanpage status updates to people.

Creating Your First Fanpage

Now before you create your first Fanpage make sure you do a bit of **research**. If you read my <u>FREE prequel report</u> on Fanpage Dollars I show you the different research methods I carry out to see what type of things are "buzz worthy" and what people are talking about.

In order to create your fanpage simply head over to http://www.facebook.com/pages/create.php?

book 🗶 🖷 Create a Pag	Search Q		Home	Profile /	Ac
create a Pay	e				
Official Pag	e	Community	Page		
	your customers and fans by creating and maintaining an official	Generate suppor Page. If it becom	t for your favourite cause or topic by creating a es very popular (attracting thousands of fans), ntained by the Facebook community.		
Create a Page	e for a:	Page name:	I think SHORT Emo Hairstyles Are Sexy!!!		
Cocal busines	35		(examples: Elect Jane St	mith, Recycling)	
 Brand, produ Artist, band 	uct or organisation or public figure		Create community Page		
Page name:					_
	(examples: Summer Sky Cafe, Springfield Jazz Trio)	Create a g	oup instead?		
	representative of this person, business, band or ave permission to create this Page. cebook Terms	Communicate dire	ectly with other Facebook members who share a . Create a Facebook group	professional	
	Create official Page				

Now here we can see we are given two options.

The first option is an "Official Page" and the second option is a "Community Page".

If you are going to be creating a fanpage for a business or a brand then you should be creating an "Official Page". However, if you are going to be targeting a niche market then I would create a "community page".

So therefore, for the purposes of this example I am going to create a fanpage on "Short Emo Hairstyles".

Now notice the title of my fanpage is going to be something different. It contains the main keyword but to stand out I am going to call it "I think Short Emo Hairstyles are Sexy!"

Now according to <u>Google Keyword Tool</u> our keyword generates a lot of searches.



As you can see the keyword "emo short hairstyles" generates just over 40,500 searches per month.

This is a lot of searches for this keyword.

Now I am going to click the "spy glass" link to see what it shows on <u>Google</u> <u>Insights</u>.

Re	gional interest			⑦ R	egion <u>Town/City</u>
2.	United States			R: 40 3	L. *
4.	United Arab Emirates	is		A starting the	and the second
5.	Afghanistan			× 28	-7.
6.	Albania		1.34	1 Starter	32
7.	Armenia			ALANA.	J. Mark
8.	Angola				A
9.	Argentina		67		
10.	Austria		earch volume index		Dì.
		0	Contract of the second s		× /
		• V	/iew change over time ⑦		
Sea	arch terms		1		è
Тор	searches	0	Rising searches		(?
1.	emo hair		1. emo hairstyles 2010	Breakout	
2.	emo short hair		2. short hairstyles 2010	Breakout	
3.	emo girls		3. <u>emo girls</u>	+100%	
4.	hairstyles for girls		4. hairstyles for girls	+90%	
5.	emo haircuts		5. emo boy hairstyles	+60%	
6.	emo haircuts hairstyles		Google Embed this table		
7.	short emo haircuts	-	L		
8.	emo hair styles				
9.	scene hairstyles				
10.	short scene hairstyles				

We can see that this niche generates a lot of interest from countries such as UK, USA and Canada. This is useful because when it comes to CPA offers we can focus on promoting offers to this market.

Also notice that the top "search terms" are "emo short hair" and "short emo haircuts".

Now I am going to head over to <u>Wordtracker</u> and get an estimation on how many searches there are for this keyword.

	Keyword	Searches (?)
1	punk emo hairstyles (<u>search</u>)	724
2	emo hairstyles for girls (search)	484
3	emo hairstyles (search)	457
4	emo hairstyles for guys (search)	239
5	short emo hairstyles (<u>search</u>)	88
6	emo hairstyles for men (search)	54
7	emo girl hairstyles (search)	53
8	long emo hairstyles (<u>search</u>)	34
9	pictures of punk emo hairstyles (search)	28
10	emo guy hairstyles (<u>search</u>)	19
11	short emo hairstyles for girls (<u>search</u>)	19
12	emo girls hairstyles (<u>search</u>)	16

These are the results from Wordtracker Gtrends. We can see that there are a lot of searches for the keyword "short emo hairstyles" and other related keywords to this niche.

The next thing I am going to do is head over to Google and see how much competition there is for this keyword – "short emo hairstyles".

1	"short emo hair styles"		2,900
1	[short emo hair styles]		<mark>1</mark> ,600
(P)	short emo hair styles		8,100
	[short emo haircut]		880
1	"short emo haircut"		1,300
8	short emo haircut		3,600
RT1	short emo haircuts		18,100
	[short emo haircuts]		3,600
E)	"short emo haircuts"		8,100
8	"short emo hairstyles"		18,100
	short emo hairstyles		40,500

Now we can see that the keyword in quotes (According to Google Keyword tool) there are just over 18,100 searches.

Now if we head over to Google and type in "short emo hairstyles" in QUOTES we can see that there are just over 78,000 results (this is excellent news).

"short emo hairstyles"

Search Advanced search

About 78,300 results (0.27 seconds)

Images for "short emo hairstyles" - Report images



<u>Are there any short emo haircuts for girls? - Yahoo! Answers</u> 21 Oct 2007 ... Do guys like girls with boy short hair? pics of short emo girls haircuts? Anyone know of some cute **short emo hairstyles** for girls? ... answers.yahoo.com > Beauty & Style > Hair - Cached - Similar

What are some short emo hairstyles for guys? - 26 May 2010 Anybody know some nice emo hairstyles?? - 24 Feb 2010 What Are Some Good, Short, Punk/Emo FEMALE Hairstyles? - 10 Jun 2008 Any Short Emo Girls Hairstyles? Pics would really help?? - 8 Mar 2008 More results from answers.yahoo.com »

Short Emo Hairstyles

Emo hairstyle, especially short emo hairstyle, is a contemporary fashion trend among teens. Emo was actually a radical trend on punk music scene, ... www.buzzle.com/articles/short-emo-hairstyles.html - Cached - Similar

Short Emo Hairstyles for Girls

Hey girls! Want to look like a rock star! Wear some cool **short emo hairstyles** for girls and look like one. Read on to find out some of popular **short emo ...** www.buzzle.com/articles/**short-emo-hairstyles**-for-girls.html - Cached - Similar Show more results from www.buzzle.com

Ema Unirchilae for Chart Unir LaUau com

Now this is good news because competition is VERY LOW for this keyword.

Now I am going to head over to Instant Domain Search to see if I can snap up a

nice keyword rich domain for this.

Instant Domain Search

This is a free service that instantly checks .com, .net, and .org domain name availability. We automatically apply a \$7.49 coupon for .com names when you click on Go Daddy's link. When you click any link, we'll open a new window so you don't lose your search.



As you can see there are two good keyword rich domains that are available.

I am going to go ahead and register the .org domain name.

So I am going to head over to <u>Namecheap</u> and register the .org.

(.org domain names are just as well ranked on Google as .coms).

Now that I have registered the domain I am going to link it to my webhost and create a simple **Traffic Hub**.

A traffic hub is a simple portal (one page) which will act like a landing page to your Fanpage.

Now the first thing I am going to do is install Wordpress on this domain name.

Wordpress can easily be installed using your host through "one click" feature via the Fantastico link.

I am not going to teach you how to install Wordpress as its pretty easy.

I just like getting straight to the point.

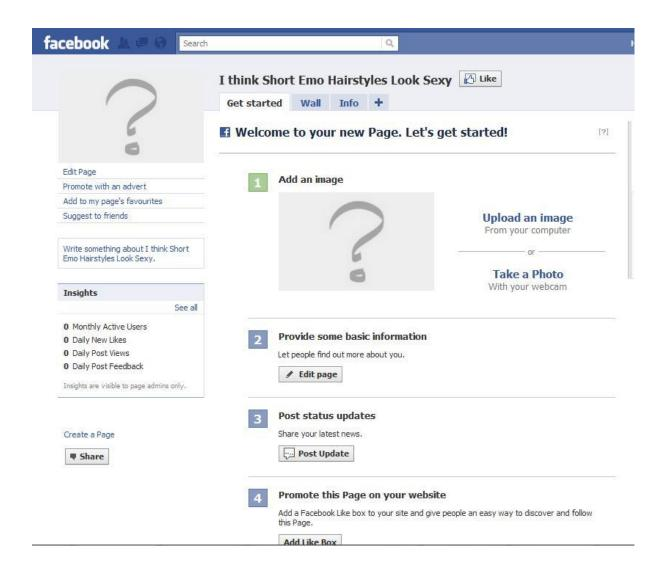
Once you have installed your Wordpress website it should end up look something like this (see below).

Short Emohairstyle	es
Hello world! August 7th, 2010	Search for:
Welcome to WordPress. This is your first post. Edit or delete it, then start blogging!	Pages
Posted in Uncategorized Edit 1 Comment »	» About
	Archives
	» August 2010
	Categories
	» Uncategorized (1)
	Blogroll
	 » Documentation » Plugins » Suggest Ideas » Support Forum » Themes » WordPress Blog » WordPress Planet
	Meta
emes.php	 » Site Admin » Log out » Valid XHTML » XFN » WordPress » Yast Theme

Now at this stage what you need to do is simply add a Facebook "liked" button so that links to our Facebook fanpage.

Now let's go back to our Fanpage firstly and create it before we link it to our website.

Now once you enter the title of your Fanpage (in this case "I think short Emo Hairstyles Look Sexy" you should see a screen that looks like this.



Now this is the part where you need to edit your Fanpage and fill in the details.

I would start off by including an image that relates to this.

Now when it comes to an image please be careful. Do not use an offensive image or an image that contains the URL of a website. Facebook is strict on images. However, I have had no problems in using images from Google Images. Here is the fanpage updated now with an image.

I think Short Emo Hairstyles Look Sexy 🖉 Like Get started Wall Info Photos Discussions + Welcome to your new Page. Let's get started! [?] Get more people to like your Page with Facebook adverts! Post status updates Preview below. Share your latest news. I think Short Emo Hairstyles Look Sexy Post Update Edit Page Promote with an advert Promote this Page on your website Add to my page's favourites Add a Facebook Like box to your site and give people an easy way to discover and follow Suggest to friends this Page. Your text here Add Like Box Imran Naseem likes this. If you are a FAN of Short Emo Like Hairstyles please share your pictures! Set up your mobile phone Send Mobile Email To upload photos or post status updates Information Description Send text messages Welcome to a special Fanpage on SHORT EMO HAIRSTYLES. To post status updates If you are a FAN of Short Emo Hairstyles please share your pictures! Send status updates to your Twitter followers Insights Reach more people by exporting your status updates to your Twitter account. See all Connect to Twitter 0 Monthly Active Users 0 Daily New Likes 0 Daily Post Views 0 Daily Post Feedback

Now the next thing to do is add basic information about your fanpage. Here as you can see I have added information and have invited people to "share their pictures of emo hairstyles". Now as for a URL at this stage I am going to leave it blank.

I will talk more about including a URL, later on in this guide.

For now let's focus on creating the fanpage.

Now the next thing you need to do is add the "liked page" on our keyword rich website.

As you can see there is an option on our fanpage that allows us to do this.



Click this button – until you see a screen like this.

Activity Feed	The Like Box is a social plugin that end	ables Facebook Page owners to attract and gain Likes from their own webs
Comments	The Like Box enables users to:	
Friendpile		ke this page, and which of their friends like it too
Like Button	 Read recent posts from the pag Like the page with one click, with the page with one click. 	
Like Box		
Live Stream	Facebook Page ID (?)	Lactose Free Milk on Facebook
Login Button	185550966885	I Like
Recommendations	Width (?) 292	28,603 people like Lactose Free Milk
	Connections (?)	Ayberk Aldian Nathaly Oscar Thiago
	10	FI 💭 💭 🕋 🕋
	Stream (?)	Sam Cesar Mohamed Muhammad Christelle
	Header (?)	racebook social plugin
	Show header	

As you can see this section allows you to customise the "Like box" button before you display it on your website. Change the Facebook Page ID code to the unique number you have for your Fanpage.

So for example, the URL of my "Short Emo Hairstyle" fanpage is

http://www.facebook.com/#!/pages/I-think-Short-Emo-Hairstyles-Look-

Sexy/125224834190970?ref=ts

In this case the unique number is the one highlighted in RED.

Once you have finished customising it simply click the "Get Code" button.

Home > Documentation > Soci	al plugins > Like Box	
Plugins	Like Pov	_
Activity Feed	Your Like Box plugin code:	Likes from their own website.
Comments	iframe	i circo nom uren over veositer
Friendpile	<iframe allowtransparency="true" frameborder="0" scrolling="no" src="http://www.facebook.com/plugins/likebox.php?</td><td>o</td></tr><tr><td>Like Button</td><td>d=125224834190970&ampywidth=292&ampyconnections=10&ampystream=false&hej
der=false&height=255" style="border:none;
overflow:hidden; width:292bx; height:2550x;"></iframe>	
Like Box	overnowaniober, widowzszpz, neigrozzoupz, anownansparency – oderzymaniez	
Live Stream	XFBML	tyles
Login Button	<fb:like-box header="false" profile_id="125224834190970" stream="false"></fb:like-box>	
Recommendations		k Sexv
	XFBML is more flexible than iframes, but requires you use the JavaScript SDK.	(Sexy
	Done	
	10	
	Stream (?)	
	Show stream	
	Header (?)	
	Show header	

Next you should see two options – Iframe and XFBML. You can use either one. Once you have selected your code click "Done" and simply paste the code onto your website.

I chose to paste it after my post on my website (see below).



Now at this stage there are no fans joined to this fanpage.

As you can see I have made sure the title of my post contains the main keyword and also the short description after the post.

You might want to use a longer description. However, this is just an example.

Now going back to our fanpage there is also an option to link our fanpage to Twitter so your followers can see your updates.

4	Send status updates	to your Twitter followers
	Reach more people by expor	ting your status updates to your Twitter account.
ſ	Connect to Twitter	
5	Alt 1.41 (1.1.1.1.1.1.1.1.1.1.1.1.1.1.1.1.1.1.1	

Now before we you start monetising your fanpage in the next section I am going to talk about how to direct traffic to our Keyword rich Wordpress website so that you will start appearing on the first page of Google.

This is important before anything else as this website will act as a PORTAL Traffic Hub for your fanpage and it will also direct people from the search engines to your fanpage.

Directing Traffic to our Traffic Hub

The next thing to do is direct traffic to our traffic hub website. Now at this stage having a keyword rich domain is a good idea because when it comes to outsourcing your SEO then you will have an excellent chance of ranking on the first page.

When it comes to driving traffic to my traffic hub website I use **Article Marketing**. Article marketing directories such as <u>Ezine Articles</u> and <u>Article Base</u> are my preferred choices.

Article directory sites are always seen as authority sites and people tend to look at articles as authority articles.

Now going back to our traffic hub website we can see that our main keyword is "Short Emo hairstyles".

If I wrote an article on "short emo hairstyles" then I would make sure that I would do the following.

Keyword in Title – Make sure keyword is in the title of your article (use a long tailed keyword if you have to).

Keyword Twice in the first paragraph Keyword once in the article Keyword twice in the last paragraph or 2.

You can easily outsource your articles by using <u>Elance</u> or <u>Odesk</u>.

A backlink service will also be a good idea because it would increase your chances of getting your traffic hub portal on the first page.

However, I do not want to bore you on traffic generation methods on this section because this course is about fanpages and I am going to mainly focus on fanpage traffic.

The purpose of this section was to show you how you create a Traffic Hub portal for your Facebook fanpage so you get autopilot traffic from the search engines. In the next section I am going to go through several detailed traffic generation techniques to direct traffic to my fanpage.

Traffic Generation Techniques For Fanpages

When most people create a fanpage they are often left to wonder on how to drive traffic to their fanpage. In this section I am going to show you how I am going to drive traffic to my brand new fanpage on "short emo hairstyles".

So just to remind you here is a screenshot of my Fanpage (Before the traffic generation techniques were applied).



The only "fan" at the moment is me.

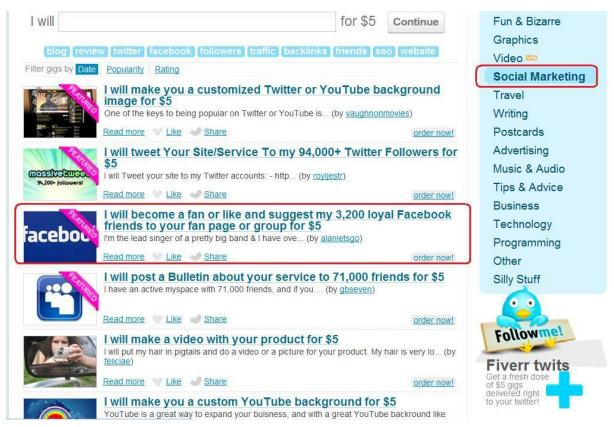
Now I am going to start directing traffic to my fanpage.

My favourite traffic generation method is to head over to <u>Fiverr.com</u> and simply pay for "status updates".

So let's go to Fiverr and see what services we can use to buy status updates from people.

The first thing you need to do is click the "Social Marketing" category on Fiverr and see what kind of services people are offering in relation to Facebook

Fanpages.



We can immediately see that there are several services that you can use where people are offering Facebook "invites".

So for example, here is an example of a <u>service</u> that will generate you lots of fans in a short space of time.



alanletsgo: I will become a fan or like and suggest my 3,200 loyal Facebook friends to your fan page or group for \$5



3 orders in queue Contact Seller

In: Social Marketing • Usually delivers within 3 days

📁 100% Positive 🖤 Like



We can also see that this guy has excellent feedback from people.

In relation to my fanpage – which is about "emo short hairstyles" it is important you find the right target market. So for example, this guy is a "lead singer" and there are a lot of people on his list who are into music and are into "emo hairstyles" – perfect!

The next thing to do is contact this guy in regards to the GIG and place and order.

Now once you have ordered a GIG order another GIG - In fact if you are going to be spending \$5.00 on each GIG then I would at least contact 10 Gig owners (spend \$50.00) in getting lots of traffic to your Fanpage.

Here is another Gig I am going to use as this has excellent feedback.

wpbuzz: I will invite all my facebook friends (5000+) to join your group/fanpage up to 5 invites for \$5 In: Social Marketing • Usually delivers within 2 days 100% Positive Vilke	Order Now 3 orders in queue Contact Seller
I will invite/suggest all my facebook friends (5000+) to join your facebook fanpage or group and will advertise your page as status update on my wall to get you more fans. Screenshot will be provided as proof. Please send me your page url when ordering. Thanks! Share this gig: facebook facebook twitter mail SHRRE	arketing
Buyers Feedback	
comfyheaven thank you so muchAlready it has increase by about 100 so looking more during the weekend.	for

Gigs on the "featured section" on Fiverr tend to generate a lot of views and also have sellers with a positive feedback Here is <u>another Gig</u> that is bound to get you a lot of traffic for just \$5.00.

annd: I will post your website or link to 40 related fanpages for \$5 In: <u>Social Marketing</u> • Expected delivery ~5 days	Order Now Contact Seller
 I will post your website or link to 40 related fanpages and groups. All I need is the url , the keywords and the message to post. This will definitely boost your traffic! Share this gig: facebook fwitter email SHARE 	book

And here is <u>another service</u> that I have used to boost my Fanpage traffic.



This person will invite 15,000 of her friends to your fanpage for just \$5.00.

Once you have ordered several Gigs you will simply need to wait whilst traffic to

your fanpage increases.

Usually Fiverr members will update you on the status of your order.

Here is an update on our "Emo Hairstyle Fanpage" from two sellers.

I have just placed an Order for your Gig.

Here is link to my Fanpage - <u>http://www.facebook.com/#!/pages/I-think-Short-Emo-Hairstyles-Look-Sexy/125224834190970?ref=ts</u>

Please get in touch when you have done this.

Thanks

YEEAHH! YOUR ORDER IS READY!

Hello

I've completed your order which is attached below.

If you would like more invites I can invite a further 100k for \$30. Please buy the gig 6 times & resend your link with '100,000 invites' in the subject line & ill get them sent ASAP :)

I can also design a new image for your fanpage. I'm an expert at this. The image is very important when getting people to accept the invites. If you want one let me know, the cost is only \$5. I can even do this for free when ordering the above 100k invites package.

Please leave me some nice feedback as this is what I do for a full time job & the feedback is so important in enabling me to get lots more work.

I have a few other services that you maybe interested in. These include Social Media Marketing; I can market any product through Facebook & Twitter. We are even able to sell Facebook or Twitter account with friends/followers.

I also do other design work; logos, Twiiter backgrounds, fanpage images etc

Many thanks once again :)

This seller has provided a screenshot of the Gig I just ordered.

As you can see this seller is also charging \$30 for 100k people if I buy the Gig 6

times. This is insane and this can truly make your Fanpage go "viral".

Let's take a look at the "proof" shall we?





This is the screenshot that I was supplied by this seller. As you can see they have invited ALL of their 5000+ people onto my Fanpage ^(C) I am a happy bunny now because this proof has given me confidence!

Now it has just been 10 minutes and traffic to my Fanpage has already started to increase.

Here is a screenshot of my fanpage right now (7pm UK British Time).



As you can see "20 people have liked" this already, in such a short space of time.

Fiverr is an excellent resource to buy Fanpage invites and increase traffic to your Fanpage in a short space of time.

The reason I like Fiverr so much is because you can find quality sellers who will do the job without a fuss. There are also other ways to increase traffic to your Fanpage.

Tagging and @ Tagging Feature

One way of increasing lots of fans to your Fanpage is the process known as Facebook "tagging".

This involves uploading a photo or an image and then simply "tagging people". Now I know when I have been "Tagged" on Facebook I always have to see who tagged me. Curious people are always going to be "curious" about something.

Click on people's faces in the photo to tag them.	Finished tagging
Type any	name or tag:
 Imran N Michael Theresa Romi W Wong I Abdelrat Adam L Adam L Adae Lan Adae Lan Adae Lan 	a James-Johnson erdera Junti- hman Ali , Correa roudart
Add a caption	From the album: Wall Photos by I think Short Emo Hairstyles Look Sexy
Added 16 minutes ago · Comment · Like Write a comment	Share Tag this Photo
\longrightarrow	Edit this Photo Delete this Photo Make Profile picture for Page

Now you might want to use a creative image. For example, an image that contains

text and a URL link to another website perhaps?

By doing this you will get a lot of people viewing the image.

For example, if you had an Iphone 4 landing page CPA offer then by using

"tagging" people will end up joining the fanpage and clicking on your URL link.

(More on Landing pages later).

The @ tagging feature

Another cool feature you can use is called the @ Tagging feature. This involves posing on your Fanpage wall and tagging another URL link or tagging another Facebook user.

For example, here is you can see on one of my Fanpages I have tagged my latest fanpage.



The @ Tagging feature allows me to tag any external link on Facebook - user or Fanpage

The advantage of this is that your Fanpage will turn into a nice short hyper link as opposed to a "long winded" link.

The "Suggest Feature"

Now traditionally when you create a Fanpage you immediately want to start inviting all your Facebook friends. Although, this can get you a lot of traffic to your fanpage in a short space of time you must ask yourself whether this traffic will be targeted to your fanpage. For example, if your Fanpage is on rap music and most of your friends are Internet Marketers then it would be no point in inviting your 5k friends to your "rap music fanpage".

However, if you want to know how to invite ALL of your Facebook friends to your fanpage in a short space of time then you simply need the following JavaScript code.

javascript:elms=document.getElementById('friends').getElementsByT agName('li');for(var fid in elms){if(typeof elms[fid] === 'object'){fs.click(elms[fid]);}}

Simply paste this code at the top of your browser and then simply invite all your friends.



This will invite all your friends to your fanpage. Of course not everyone will join your page and they might even delete you, but this is an option ☺

In the next section I am going to discuss how you can use monetisation

techniques to drive hoards of traffic to your fanpage.

These techniques involve adding extra features to your Fanpage.

Monetisation Techniques For Your Fanpage

One of the best ways to attract a hoard of traffic to your Fanpages is to monetise your Fanpage so people can spread the word about it.

In this section I will cover several powerful techniques you can use today for your fanpages and get more out of them.

I will continue using my "Emo hairstyle" fanpage as an example.

Before anything else I am firstly going to show you how to install the "Static

FBML" application.

This <u>application</u> allows you to add HTML to your fanpage.

Adding this to your fanpage is easy.

Simply head over to

http://www.facebook.com/#!/apps/application.php?id=4949752878&v=wall&ref <u>=ts</u> and then click "Add to page".

facebook 🖄 💷 🚱 Search	Q	Home Profile Account -
2	Static FBML Wall Info Reviews Discussions	Create an Ad
Add to my Page Add to my page's favourites	W Add Static FBML to your Page Select which Page you wish to add Static FBML to. Share	Connect with more friends
Add to my pages ravourtes Suggest to friends Information	Sta I think Short Emo Hairstyles Look Sexy Page Add to Page Sta Short Page Add to Page Page Add to Page Page Page Page Page Page Page Page Page Page Page	Share the Facebook experience with more of your friends. Use our simple invitation tools to start connecting.
★★★★ (4.1 out of 5) Based 04,258 reviews Category Utilities		
29 friends like this. 6 of 29 friends See all	Add to Page I Love Tattoos Add to Page Page Add to Page	
	Imran Naseem Add to Page Public figure • • • • • • • • • • • • • • • • • • •	
	Close	
386,727 people like this		1.● Chat (Off

The next thing to do is click the "Add to Page" button.

You are now ready to add HTML code to your Fanpage!

I have added a special script with this course that you can simply copy and paste onto your WYSIWYG web editor.

The first thing to do is edit your FBML settings by clicking the edit tab.

🛃 Mobile

Edit · Learn more

Publish status updates, photos and videos to your Facebook Page on the go.

Applications

Discussion boards

Edit · Application settings · Link to this Tab · Remove application

Discussion boards enable people to get their ideas out into the open. Discussion boards let you know exactly what your customers and others think and want. Get the conversation started now!

31 Events

Edit · Application settings · Remove application

With Facebook Events, you can organise gatherings and parties with your friends, as well as let people in your community know about for thcoming events.

🐼 FBML - FBML

Edit · Application settings · Link to this Tab · Remove application

Add advanced functionality to your Page using the Facebook Static FBML application. This application will add a box to your Page in which you can render HTML or FBML (Facebook Markup Language) for enhanced Page customisation.

Notes

Edit · Application settings · Remove application

With Facebook Notes, you can share your life with your friends through written entries. You can tag your friends in notes, and they can leave comments.

Photos

Edit · Application settings · Link to this Tab · Remove application

With Facebook Photos, you can upload an unlimited number of albums to your Facebook Profile. You can reorder photos, rotate them and tag your friends in them.

When you click the "edit" link you should see something like this (see below).

I think Short Emo Hairstyles Look Sexy (edit)

Edit 🕜 💼 🗊 🗌 🚟 👾 驒

Edit FBML

Box Title:	FBML	
FBML:		
	Save Changes Cancel	
	3.5	
You currently have the following FBML boxes on Add another FBML box	your Page:	
Add another FBML box		

Now this section is very important. Using this application we can create an attractive landing page with videos and graphics.

Now first things first – if you are not good at graphics you can always outsource this to someone creative.

I usually hire my personal graphics designer Karl Warren. You can email him at karlwarren@learnzed.com

The next thing to do is simply open my script (the code) that is attached with this course and paste it onto your web editor.

I personally use Frontpage but if you want to use a free web editor you can try http://www.coffeecup.com/html-editor/

WYSIWYG editors will allow you to create your content on your web editor before you choose to paste it onto your Fanpage.

As you can see this basic code that I have supplied has basic placeholders where you can include your image and content.

If you are not able to view this correctly, Use Mozilla Firefox

Welcome To My Exclusive Fanpage On Short Emo Hairstyles!



<mark>∂Design</mark> 🗄 Split 🖾 Code 🔍 Preview 🛛 <

Now using this code and our web editor we can add images and text for our fanpage.

This code is also excellent to add a landing page. So for example, if you have a CPA offer with an attractive landing page then you can simply plug in the landing page onto your web editor and hyper link it to your CPA offer.

So for example, here is a US CPA offer on "hair extensions" that I have decided to add to my Fanpage landing page.



You can also embed Youtube videos to your landing page. Videos make a big difference in the way people will view your fanpage.

I am going to show you step-by-step on how to do this.

In order to embed a Youtube video on your Facebook fanpage you need the following code.

<fb:swf swfbgcolor="000000" imgstyle="border-width:3px; border-color:white;" swfsrc='http://www.youtube.com/v/CUs2Ek8-qng' imgsrc='http://img.youtube.com/vi/J_CjzJqoYtc/2.jpg' width='480' height='385' />

Click the image to start the video

I have attached this code also on the download page.

Where it says "SWFSCR" you need to enter your Youtube URL in the following format.

http://www.Youtube.com/v/YOUTUBE-ID

So for example, here is a video on "Emo Hairstyles" http://www.youtube.com/watch?v=CUs2Ek8-qng

Now notice the CUs2Ek8-qng

This is the bit that you need to enter in the URL Format above.

So our video link becomes

http://www.youtube.com/v/CUs2Ek8-qng

You simply paste the entire above code (below) onto your web editor.

```
<fb:swf swfbgcolor="000000" imgstyle="border-width:3px;
border-color:white;"
swfsrc='http://www.youtube.com/v/CUs2Ek8-qng'
imgsrc='http://img.youtube.com/vi/J_CjzJqoYtc/2.jpg'
width='480' height='385' />
```

The image part can be anything you want the image to be.

Once you have pasted this code onto your web editor.



As you can see our fanpage now has video embedded onto it.





Videos make a big difference when it comes to your Fanpage. People are always attracted to videos online.

You can also add a nice opt in page to your Fanpage.

This is pretty much easy. Simply log in to your Autoresponder and grab the code and simply paste it into your fanpage html code. Now the advantage of adding an Opt in page to your fanpage will help you build a list. So for example, if you want to reward your fans by giving them something for FREE if they join your fanpage you can always grab a cheap PLR report from http://master-resale-rights.com/index.php and

http://www.masterresalerights.com/ for your niche.

A really cool trick you can use for the "html" part of this method is that you can create a large .jpg file and store it on a server somewhere and then simply linking it to on the FMBL application area using just one line of code:

<img src = <u>http://www.yourwebpage.com/image.jpg</u>

You can hire someone to create you a large graphic 760px wide.

Again you can hire Karl Warren from the Warrior Forum to create you a nice graphic like this.

Here is an example of several such companies that are using this method to get more people to their page.

Coca Cola

	Coca	-Cola	🛆 Like				
	Wall	Info	Coca-Cola	Photos	Video	Discussions	>>
		N.	Like us? Clic Cocc are it, V	Vin!		Share	
	th Co		you could v				\$
Find Us	On:	C Twitter	端 MyS	pace	📥 YouTub	e 🌀 Bebo	,
Fan H	ighl	ights					

Coca Cola has a very attractive landing page. As you can see they want people to "Like" the page by including "call to action" text.

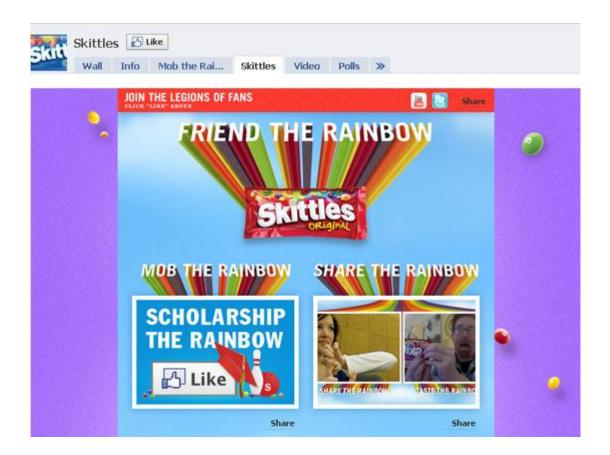
Here is the actual link to their fanpage - <u>http://www.facebook.com/cocacola</u> and you will notice how interactive and funky the experience is for the prospective user.

NYC Quits Smoking



Here is another <u>Facebook fanpage</u> that uses a "call to action" feature. This fanpage also has lots of useful content and engages an interactive social element with its fanpage members. This is a prime example of a Fanpage that has good content and has excellent "call to action" features.

Skittles



Here is another example of a "call to action" <u>fanpage</u> that engages the person to click the "Like" button at the time.

You can see that the Fanpage is very colourful and has lots of "call to action" features – such as the "share" button.

Just to summarise to get more out of your fanpage you need to -

- Hire a graphics person to create you an attractive landing page with "call to action" features such as "liked" text.
- Make your landing page colourful
- Have lots of "call to action" features below the landing page
- Include an opt in page so you can capture leads.

Did you know that there is also a way of getting "non members" of your fanpage to land on your landing page (with all your "call to action" text) before they can see anything else?

So for example, if you created a fanpage and start telling your friends about it then they will see the "welcome page" first and will have to "like" the page in order to read the wall posts.

There are **two main ways** to do this.

1. Go back to your fanpage edit page area until you see a screen like this.

31	Events Edit · Application settings · Remove application
	With Facebook Events, you can organise gatherings and parties with your friends, as well as let people in your community know about forthcoming events.
	Notes Edit · Application settings · Remove application
	With Facebook Notes, you can share your life with your friends through written entries. You can tag your friends in notes, and they can leave comments.
•	Photos
	Edit · Application settings · Link to this Tab · Remove application With Facebook Photos, you can upload an unlimited number of albums to your Facebook Profile. You can reorder photos, rotate them and tag your friends in them.
P	Video Edit • Application settings • Remove application
	Facebook Video provides a high-quality video platform for people and pages on Facebook. With Video, you can upload video files, send video from your mobile phone, and record video messages to your friends.
⇔	Welcome! - FBML Edit · Application settings Link to this Tab Remove application
	Add advanced functionality to your Page using the Facebook Static FBML application. This application will add a box to your Page in which you can render HTML or FBML (Facebook Markup Language) for enhance Page customisation.
7	More applications

Click the "Link to this Tab" until you see a screen that looks like this.



This long link takes people to your Welcome page (landing page) directly. So if you have a URL shortener service such as Tiny URL then you can simply paste this long link onto your URL short service and after it shortens it people will see the landing (welcome page) first.

So for example, <u>http://bit.ly/dhkaus</u> will take people to Emo Hairstyle landing (welcome page).



Welcome To My Exclusive Fanpage On Short Emo Hairstyles!



The second way to do this is to go to your Wall and click on the "settings" tab.



Now NON members of your Fanpage will see your WELCOME PAGE (Landing page).

So if you want to immediately hit them up with a CPA offer such as a FREE Iphone offer then NON members will see your landing page immediately. On the landing page you can have a "call to action" feature such as "Like" this page to win a FREE Iphone etc.

Setting a Nice looking URL for your Fanpages

Now as soon as you create a Facebook fanpage you will be given a long "ugly looking" URL. Now personally, I would make sure that my URL sounds professional and is easy to understand. So if you are going to promote your Fanpage then you need to have a good looking URL people can remember.

So for example, for my Facebook profile if people want to contact me then they can head over to Facebook.com/ImranNaseem

Now the best way to set your own URL is to head over to www.facebook.com/username

You should then see a screen that looks like this.

facebook 🔬 💷 😡	Search	Q		Ноте	Profile	Account •
	Your username You can now direct y	your friends to facebook.com/ImranNaseem.				
		Set a username for your Pages. Learn more about Facebook usernames.				
Facebook © 2010 · English (UK)			About · Advertising · Develop	ers · Care	ers · Privacy	· Terms · Help

once you set	someone to your Page by setting a username for it.		
Page name:	I think Short Emo Hairstyles Look Sexy 💌	shortemohairstyles]
			Check availability
			1

Now as you can see I am going to select a "keyword rich URL" and once you click "check Availability" you should see that you will be given a few terms and conditions you must accept.

E <mark>ach Page</mark> (Easily direct s	USername available
nce you set	shortemohairstyles is available.
'age name:	 Several things for you to remember: You can't change the username of I think Short Emo Hairstyles Look Sexy once you set it. You can't transfer the ownership of a username to another party. You can't violate anyone else's trademark rights. If you are acquiring a username to sell it in the future (squatting), you will lose it. Usernames may be reclaimed for other unauthorised usages. Are you sure you want to set shortemohairstyles as I think Short Emo Hairstyles Look Sexy's username?
	Confirm Cancel

Next click "Confirm".

Now your URL is much better and much professional S

You have to have 25 fans or more in order to get your own username \odot

Update on my Fanpage

Here is an update on my Fanpage that I created from scratch. As you can see I now have 1000+ fans.



The strategies seem to be working and that means this page will effectively grow on complete Autopilot.

(I will teach you later on in the report on how to make money from your Fanpages).

Grow your Fans further by Facebook PPC Ads!

Facebook also allows its users to further increase its fans by the use of Facebook Ads. Now this is excellent because if you want to target a certain country then you can make sure you set the ads so that they only show to a certain country. For example, if you want just want the UK population to view your ad then you would set your ad to UK people only.

In order to create your campaign you need to click the "promote with an advert" link.



Once you click this link you will then be taken to the page where you can customise your ad.

Advertise on Facebook

. Design your advert		Design your advert FAC
Facebook Content [?]	I think Short	t Emo
I think Short Emo Hairstyles Look Sexy	Hairstyles Lo	
I want to advertise a web page.		
Title [?]		
I think Short Emo Hairstyles Look Sexy		
Body text 69 characters left. [?]	Do you like short	temo
Do you like short emo hairstyles? Visit and "like" our p		
	// Imran Naseem lik	kes this.
Image (optional) [?]	🕰 Like	
Choose File No file chosen		
Remove uploaded image.		
Targeting		Advert targeting FA
Location		
Country: [?] United Kingdom × United St	ates X	

Now as you can see you can choose the body of the text. I usually make it short and simple and use eye catching words.

I am going to target UK and USA people only.

Targeting		Advert targeting FAQ
Location		Estimated reach
Country: [?]	United Kingdom × United States ×	3,779,000 people who live in one of the
Demographic	s	countries: United Kingdom or United States age exactly 18 and older who like hairstyles, lady
Age: [?]	18 v - Any v	gaga, punk, heavy metal, emo, gothic, rock or gothic rock who are not already connected
Gender: [?]	All Men Women Women	to I think Short Emo Hairstyles Look Sexy
Likes & inter	ests	
	Hairstyles x Lady Gaga x Punk x Heavy Metal x Emo x [?] Gothic x Rock x Gothic Rock x	
	Suggested likes & interests Ladygaga Lady Gagapoker Face Screamo Metal	
	amographics	
Advanced de	anographics	
	Target people on their birthdays	
Birthday:	Target people on their birthdays	
Advanced de Birthday: Interested in: [?] Relationship: [?]	Target people on their birthdays O All O Men O Women	

As you can see I am going to target people who like "Rock" and "Emo" stuff in general.

These categories are perfect and it will reach out over 3 million people on

Facebook!

3. Campaigns, pricing and scheduling

```
Advert campaigns and pricing FAQ
```

0	Create a new campaign [?]
	Choose an existing campaign [?]
	Campaign name
	Emo hairstyles
	Daily budget What is the most you want to spend per day? (min 1.00 USD)
	5.00
	Programme When do you want to start running your advert?
	Run my advert continuously starting today A starting today
	🔘 Run my advert only during specified dates
	Pay for Impressions (CPM) ^[?] Pay for Clicks (CPC) ^[?] Tax bid (OSD): now much are you willing to pay per 1000 impressions? (min 0.02 USD) ^[?] 0.60 Suggested bid: 0.37 - 0.55 USD Estimate: 9,100 impressions per day oids, budgets, and other amounts in the UI are exclusive of tax. suggested bid (simple mode)
By Adv con my	lace order Review advert Closing the Place order Dutton, I agree to the Facebook Statement of Rights and Responsibilities including my obligation to comply with the Facebook vertising Guidelines. I understand that failure to comply with the Terms and Conditions and the Advertising Guidelines may result in a variety of isequences, including the cancellation of any advertisements I have placed, and termination of my account. I understand that if I am resident or have principle place of business in the US or Canada, I am contracting solely with Facebook, Inc. Otherwise I am contracting solely with Facebook Ireland ited.

Now I would keep a daily budget of \$5.00 and pay 0.60 per 9,100 impressions.

I prefer to pay per impressions as opposed to paying per click.

Once you have created and customised your ad simply click "create ad" until you see a screen that looks like this.

Advert preview:	I think Short Emo Hairstyles Look Sexy	Acc
		You v can c
		I hav
	Do you like short emo hairstyles? Visit and "like" our page today.	
	Imran Naseem likes this.	
	∎∆ Like	
Advert name:	I think Short Emo Hairstyles Loo	
20 B	the second se	
Audience:	This advert targets users:	
	 who live in one of the countries: United States or United Kingdom age exactly 18 and older who like emo, gothic, gothic rock, hairstyles, heavy metal, lady gaga, punk or rock who are not already connected to I think Short Emo Hairstyles Look Sexy 	
Campaign:	Emo hairstyles (new campaign)	
Bid type:	CPM in Advert space	
Bid:	\$0.60 USD per thousand impressions.	
Daily budget:	\$5.00 USD per day	
Duration:	This advert will run indefinitely	

Simply click "Place order".

Your ad should then be live after a few hours.

In the next section I am going to show you the type of Fanpages to create for the right Clickbank/CPA Offer. This section is very important so please make sure you study this carefully.

Types Of Fanpages To Create And Types Of CPA/Clickbank Offers

Now we come to the section where I am going to show you the type of fan pages to create and the type of offers to promote.

Creating a fanpage is just the first thing you need to do. You need to make sure this fanpage is making you money.

Now generally speaking Fanpages that will make you money are ones that will have a community of "passionate" people who are passionate about something. An example of a "passionate" group of people is in the Tattoo niche. This is a huge market and this is a market where individuals can all "share" their tattoos on your Facebook fanpage.

For example, here are several Facebook Tattoo Fanpages that have lots of fans.

Here is one <u>Tattoo fanpage</u> –created by someone.

There are just over 153,000 fans on this fanpage and it is all full of "passionate" people who are all passionate about Tattoos.

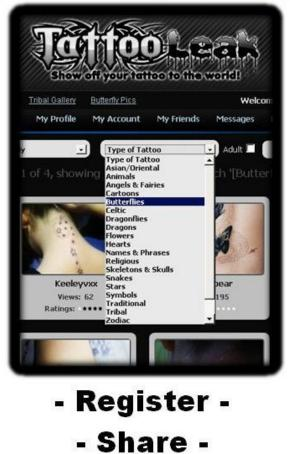
Now let's take a look at the landing page of this fanpage to see what this person is doing to monetise his Fanpage.



Now we can see that if we click on the landing page the text URL directs the person to another link on the fanpage (see below).



www.TattooLeak.com



As you can see this person is directing people to his Tattoo website where people can share their Tattoos with the world.

Here is another <u>Tattoo Fanpage</u> that is easily making \$200-\$500 a day.

This fanpage has just over 481,442 fans at the moment and the first thing you should notice is that all of these people are passionate about this niche.

Now we can see that the owner of this Facebook fanpage is monetising and making money by promoting an Affiliate offer.



Now if we click on this affiliate offer we can see that it takes us to the following landing page (see below).



Now this is a dating Tattoo community who all have the same interest. They have an affiliate program at https://www.singlescash.com/

Now we can further see that this guy is making a ton of cash by promoting Clickbank Tattoo Affiliates also.

http://www.facebook.com/tattooworld#!/tattooworld?v=app 2347471856

DIS.	Tattot	DS DY I		vers 🗗 Like			
<u>a</u>	Wall	Info	Photos	Discussions	Notes	Links	>>

Friday, 11 June 2010 at 01:03

Click Here --> http://bit.ly/tattoomen0w

Tattoo Me Now is an online membership site where you will find over 3500 top tattoo designs. With so many designs in so many different categories you should no problems finding your perfect tattoo design.

Your Search For Hig Designs Online Is		
		Join Now!
Get Your Dream	Currently 3,523 tattoo designs - and growing!	Step 1 of 3: Register
Tattoo in 3 Easy	(· · · · · ·	Enter your name & email below to join over 28,000 satisfied members.
Steps! Find Your Tattoo Print it Out	GOG	Thousands of beautiful designs are onl moments away Join NOWI
	GUG	Name1
	(CO CO CO	Ernaki
	68 1 8 1 8	
Bring it to Your	666	Find Your Dream Tattoo Now!
Favorite Tattoo	GAR	Your offs to safe with us (Brisage Pol
Artist	666	1 Number 1 Chaice Fo

When you sign up to the site you get immediate access to these 3500+ tattoo designs which you can then browse at your leisure until you find a tattoo you like. Then once you've found one, you simply print it out and take it along to your local tattoo artist.

A nice feature of Tattoo Me Now is that they offer the ability to combine two different designs into one so if there one tattoo you like in particular, you can take elements of two different designs and merge them into one before printing it out.

Looking for Tattoo Designs & Ideas?

Share

Saturday, 30 January 2010 at 14:37

--> http://bit.ly/ch0ppertattoo - Most people who decide to get a tattoo do so because they wish to represent something about themselves, it is a symbol of who you are. They are designed to attract peoples attention, this can be in a good way or a bad way depending on what design you decide on.

Click here to visit the official Chopper Tattoo website



Anyone can get a tattoo but you will defiantly want to make the right decision because you will be stuck with it for the rest of your life. Since getting a tattoo is a big issue then it is important that you choose the right design. Chopper Tattoo offers over 4000 designs for just about every part of your body. They offer award winning designs that are different and eye catching, so don't limit yourself to just one or two designs, make sure you check their entire range.

The search option on Chopper Tattoo is great tool which will help you find your design much quicker. You can find tattoos according to size, color and keywords. This means that you don't have to search through thousands and thousands of designs first before you find the one that you desire.

This guy has spent a lot of time and effort into monetising his Tattoo fanpage and is therefore, making a lot of money.

Now <u>Clickbank</u> is an excellent marketplace that has lots of different niches with "passionate" people.

Here are some other examples of niches you can create a Facebook fanpages on.

Weight Loss Breakdancing (street dancing) Repairing Xbox 360 Cooking And Recipes Games Niche Music Game Guides Movies (Watch FREE Movie Online Fanpages are popular – link them with Clickbank movie products)

Before you create your fanpage for a specific Clickbank offer make sure that the Clickbank offer you target has a good landing page and it provides you with good promotion tools. I like to experiment with different types of niches. Remember the more you test the more likely you will come across a profitable niche.

CPA offers + Fanpages

Now a lot of people have asked me how you make money from CPA and Fanpages.

Now this is not difficult at all. All you need is the right CPA offer and the right Fanpage group who will be willing to complete your CPA offer.

Generally I find that simple email submit offers are very easy to convert. This is where the user simply enters their email address or zip code.

Here are some examples of CPA offers I have used to make money from.



This is the Iphone 4 offer. The user simply enters their email address and you get paid just over \$1.25.

The key to convert offers like this is to include a "welcome" landing page on your Facebook fanpage. On the landing page you need to have several "call to action" features.

As well as including a landing page you also need to make sure on your Fanpage you include a link to your CPA offer.

So if you was to promote the above Iphone 4 offer I would create a funny CPA Fanpage but that at the same time relates to the Iphone.

For example, an example of a funny fanpage could be :-

"I hate it when my Iphone battery dies" "I want to marry my Phone"

"I sleep with my phone next to me"

Fanpages like these will end up getting a lot of visitors mainly because these are everyday things people do.

So here it the **simple process** I would follow.

- Create your Fanpage
- Find your CPA Offer is it international or aimed at US people only?
- Use Fiverr to outsource and buy invites for \$5.00

- Use the power of Traffic Hubs register a good keyword rich domain
- Hire someone to create you a good looking landing page or use the landing page provided by your CPA Company.
- Make sure you include your CPA Affiliate link on your Facebook fanpage on your wall as a "status update" and also on the "info" tab so people can see it.
- Have "call to action" features on your landing page.

Converting high involvement CPA offers

High involvement CPA offers are ones that pay up to \$40-\$60 for a simple form submit. Normally these offers require the user to take out a trial offer. Here are examples of typical CPA high involvement offers.



This offer pays \$28.00 for a trial offer. This offer is aimed at people who want to quit smoking.

A good Facebook fanpage would focus on something along the lines of helping people quit smoking.

For example, you could create a Facebook fanpage on **"I want to quit smoking but I can't stop"**.

I would then create a landing page (welcome page) and link it to this CPA offer. You will be surprised as to how quickly Fanpages like these end up growing. Here is an example of a <u>Facebook Fanpage</u> which fits this category.



As you can see this Fanpage has over 151,000 people.

Notice the title of this fanpage is attention grabbing and funny.

"IF I GET 1,234,567 FANS, MY DAD SAID HE WILL QUIT SMOKING"

You can create a similar fanpage for an entirely different niche and people will join based on the "quirky" name.

However, this user is clearly not taking advantage of the monetisation techniques and has no affiliate offer on the page. He/she can easily make a ton of cash from all these fans if they included an affiliate offer.

Remember the key to making money from your CPA offers is to find the right offer and target the right group of people. It would be no good creating a simple boring fanpage called "how to lose weight" if there is no real "viral fire" to the fanpage.

You have to make sure that your Fanpage has a lot of people joining in a short space of time so that it becomes viral. There has to be a purpose behind the fanpage.

I have included a FULL list of ideas (see bonus PDF) on the types of "viral" or "money making" CPA Fan pages you would want to create.

When it comes to including your CPA URL link here is one of my Fanpages that is making me money and yet there is still no welcome or landing page!



Here is one of my <u>Fanpages</u> which is making me money on complete Autopilot. I have done no promotion or bought any Facebook invites for this as of now and yet there are over 4000+ people.

Notice my CPA hyper link on the description page of the fanpage.

I can make even more money from this website by using a welcome landing page.

This fanpage is called "how fast can you type" and immediately you can easily use CPA offers that require the person to fill out a simple form. People will be willing to do this!

How To Squeeze Even More Money From Fanpages!

In this section I am going to talk about how you can make even more money from your Fanpages.

One of the best ways to make more money from your Fanpages is to **start your own Fanpage service** and target Local business owners.

Now this is very lucrative. With all the techniques you learn from this course you will be in a position to easily charge thousands of dollars to local business owners. Let's face it local business owners are busy people and will not be familiar with social media. They might have a Facebook account but they will not have the time to maintain their Fanpage.

Now in one of the videos in this course I talk about how one of my Fanpages is constantly getting a surge of fans every single day. This Fanpage happens to be in the **Tattoo niche**.

Now how many Tattoo parlours are there in your area that you can target? For example, I just typed in the keyword "Tattooists" on Google and I can already see several businesses I can target that all have a website but no Fanpage linked to their website.

75

For example, here is one website that appears on the first page of Google that does not have a Fanpage link anywhere on their website.



If you went ahead and contacted this guy over the phone or email you can talk about the benefits of having his/her own fanpage and the traffic their site will receive.

However, I personally would target business owners that are already spending a lot of money on Google Adwords.

For example, let's say you created a unique fanpage on hairstyles and you wanted to target Local hair salons.

The first thing you can do is head over to Google and type in "hair salons".

We can see that there are lots of businesses who are spending money on Google

Adwords to get customers to their shop.

hair salons	Sea	rch
About 2,490,000 results (0.18 seconds)	Advanced s	search
On The Fistwick Cuerdale	tact us re all spending money! te location .uk - 01254 852613 - 1 review 01772 336 748 - More 01254 854444 - More ston.net - 01772 313 440 - More 01772 335 533 - More	Sponsored links Liverpool Hair Salons Get Liverpool Hair Salon Specials & Other Local Savings. 50-90% Off! www.GROUPON.co.uk/Liverpool The Covent Garden Salon Awarded 5 Stars Hair & Beauty Salon Unisex Professional Friendly Salon www.thecoventgardensalon.com Hair Salons Find Your Nearest Hair Salon Recommended By L'Oréal Now! LorealProfessionnel.co.uk/Salon Hair Salon In Frome Great hair from professionally trained stylists at Abernethy's www.abernethys.co.uk davidpophamsalon Oxford's premier hair salon discover the difference today www.davidpopham.com England Natural Hair Salons Find your nearest Colour Herb Salon A permanent colour with No Ammonia www.colourherbe.co.uk Puro Hair Birmingham
Claytop (9)	01772 888 861 - More	Innovative Organic Hairdressing.Why pay more for chemical hairdressing? purchair co.uk
Correction Brook Map data Control Atlas More results near Cur	erdale »	Hair Salons at Amazon

As you can see all of these Local business owners are spending money on Google Adwords.

For example, here is one of the websites spending a lot of money.

http://www.davidpopham.com/index.html



As you can see this is a pretty basic website. There is no mention of Social media/fanpage and the owner is simply wasting money.

Now if you want to target a certain category of business then I would suggest first you create the fanpage, get thousands of fans and then simply offer it to the Local business owner.

I would create a brand new Facebook account exclusively just for Local businesses.

Once your fanpage has thousands of people you can simply pick up the phone and offer the fanpage and charge \$997 easily.

If you want to create a landing page you can easily outsource this. People on sites like Odesk and Fiverr can be hired for cheap.

Here are examples of people already targeting business owners with their own Fanpage creation service.

http://www.screencastlibrary.com/facebook/

http://www.mccordweb.com/internet-marketing/facebook-fan-pages.php http://www.businesswebcoach.com/content/custom-facebook-fan-page-creation http://www.fanpagegenerator.com/main.php

With your own fanpage service you can offer to : -

- Create the Fanpage for the business from scratch
- Give it a unique name using Facebook.com/USERNAME
- Monetise the fanpage using a special landing page (welcome page)
- Add videos + Content to Fanpage
- Direct traffic to the fanpage by outsourcing
- Use Direct Hubs for the business
- Charge a one off or a monthly fee
- Charge extra to add Autoresponder to the Fanpage

You will be surprised as to the number of business owners who will be inspired when you show them the different Fanpages on Facebook with "hungry" fans. Remember target the right business category and create the right fanpage!

Flipping Fanpages for Profits

Did you know that you can also flip fanpages or fanpage services and make even more money?

For example, take a look at this listing from Flippa.

http://flippa.com/auctions/99991/Profitable-Service-Selling-Facebook-Fans-Invites-and-Likes%20WEBSITE%20FOR%20FOR%20LOT%20OF%20CASH

As you can see the current bid so far on this service is \$20,000!

populartags: adsense, wordpr	ess, established, aut	oblog, affiliate, clickba	ink, website for sale, profitable, make i	, money, blog, niche website, social ne≉	ALL TAGS
	Invites and I		Facebook Fans,	\$20,000 \$PLACE I (Enter \$20,100 or more.)	7 bids
	Public Auction has Listing closes in 1	s not yet reached t I day, 7 hours	the reserve price	\$50,000 BUY IT N No buyer success fee applies. Seller accepts payment using Escrow.	w ? ?
		View extended du	e diligence data for this listing		
This is a new website but has alre	eady generated sales ar	nd is profitable. It's smal	now, but by the time this auction is near	Claimed Traffic	
completion, I believe you will all see how profitable it can become. There is another auction for a similar website where they have a 30-45 day lead on us and the current price is \$12,500. I will provide regular updates about the revenue and profits over the next 30 days to demonstrate the potential. By the time this auction closes, I believe you could better appreciate the potential.			Page Views Per Month		
			Uniques Per Month		
This service is not unique. There :	Claimed Financials				
is better and that we communicate more clearly with prospective customers. For example, some website seem to sell				No revenue is being claimed.	
"fans" when they really mean "invites" - there is a tremendous difference. An invite is just that, an invitation to a person to check something out. Of 10,000 invites, perhaps only a few dozen or few hundred will become a fan. However, 500 fans is just that; 500 fans.			No profit is being claimed.		
			Monetization Methods		
The service of offering invites, fans and likes is geared towards individuals and businesses who understand that cultivating a large following of fans can lead to sales and ultimately profit. Building a fan based on your own is time consuming and			Advertising Sales	Ν	
time is money. It's better to outsource and this is why there is meaningful income potential here.		Product or Service Sales	Ye		
On average, we sell our services for about 3x what our suppliers charge. So, if you see something listed for \$45, it costs us \$15. If you see something for \$450, it probably costs us about \$150. Why such a difference? Because the supplier doesn't spend any money on marketing, dealing with customers, etc. It costs money to make money. They prefer to manufacture			Affiliate Income	Ν	
			Site Uniqueness		
spend any money on marketing, o	icaling with customers,	and we prefer to market and sell. The business can be run from anywhere you have a phone and internet connection. Anyone can do it. I'll provide enough			
spend any money on marketing, o and we prefer to market and sell.		a and internal association	- Anuman and do it III provide an unit	Content is claimed to be unique	

We can see the website here - <u>http://fansandinvites.com/</u>

This is an example of Facebook fanpage market being very hot and lucrative right now.

Here is another Facebook service <u>http://flippa.com/auctions/102397/Unique-</u> <u>Facebook-Service-200Day-No-Reserve</u> getting a lot of attention right now.

FBfans.net	HOME FAN PAGE INVITES FAN PAGE DEVELOPMENT
Home / Fan Page Invites	
Fan Page Invites	Low price - Some of the most competitive prices on the internet
1,000 FaceBook Fan Page Invites \$35.00 Add To Cart 10,000 FaceBook Fan Page Invites	Honesty - We value our customers Fast Service - All our orders are processed within 5 working days, results will be seen fast Real Leads - All our fans are real English speaking people, NO fake accounts!
\$99.00 Add To Cart 50,000 FaceBook Fan Page Invites \$299.00 Add To Cart	Client Testimonial: "I couldn't ask for a better service! The FaceBook page you guys created for my company is beyond words. I have been getting compliment after compliment. I also ordered 10K invites, and seen my sales increase by 60% within 1 weeks time. As of now, 45% of our business comes from FaceBook. This is hands down the most cost effective form of marketing that I have ever explored with my business. Who could argue with an ROI close to X,XXX%?

These kind of services tend to sell Fanpage invites to people and they are doing really well as a result of this because there is virtually low competition in this market.

However, you can also buy and sell Fanpages from existing marketplaces online. This is very profitable and people are already cashing in by flipping fanpages. Take a look at this website here - http://fanpagecash.org/

These guys offer to buy your fanpage (if it has over 3000+) friends.

You can not only purchase fanpages from this site but also make money selling them.

These guys act like a broker so if you are interested in buying or selling your fanpage you need to contact them.

They will also give you a free appraisal for your Fanpage. And remember creating a fanpage is FREE. All you are paying for is the outsourcing of the landing pages and the invites.

By the way 😊

Here is a secret ... 🙂

Why not start your own Fanpage marketplace? Flippa is a place for buying and selling websites, Ebay is a place for goods and services, so you might want to start a marketplace where people can simply buy and sell Facebook fanpages. Just a thought ;)